





Part Number: CM1360-0

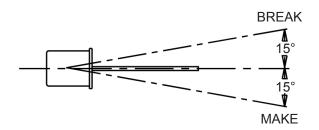
Tilt Switch

Product Data Sheet

PICTURE



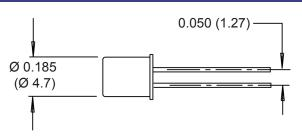




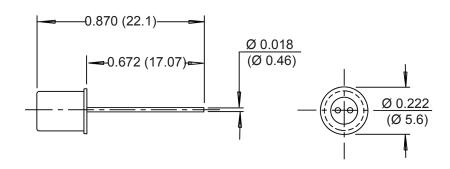
FEATURES

- Resistant to Ambient Environmental Conditions
- · Case Material: Tin Plated
- Mechanical Stress Resistant

DIMENSIONS



Drawings not to scale. All dimensions in inches (mm) nominal.



SPECIFICATION			
al			
al			
ıta			

As part of the company policy of continued product improvement, specifications may change without notice. Our sales office will be pleased to help you with the latest information on this product range and the details of our full design and manufacturing service. All products are supplied to our standard conditions of sale unless otherwise agreed in writing.

Phone: (1) 973 777 6900

www.comus-intl.com